Progressive Down Light 2

LED lighting system for fuel canopies

Progressive Down Light 2 for petroleum canopies is a universal 1-for-1 upgrade of existing canopy lights. This luminaire continues to set new standards with its revolutionary design, optimized radiation pattern, and slim profile.

- · Directs light to the dispensers with a smooth transition away from the canopy
- · Installs with one person and does not require site surveys
- Saves up to 78% energy compared with typical HID fixtures

Shoebox plate – Mounts directly to or hides the footprint of the previous 2' × 2' HID fixture, eliminating the need to touch-up, paint, or install custom trims.

Reflective bars – Reflect light towards street traffic to make the canopy more visible.

Occupancy sensing – Dims lights with optional controls based on customer occupancy to further increase energy savings.

Specifications

Documentation

Agency listings

Files available

Warranty

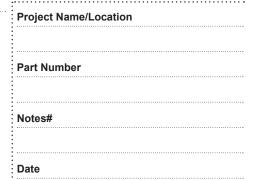
Electrical	
Input voltage	100-277 VAC, 50-60 Hz
System power	100 W
Lighting	
Light output	10,300 Lumens (100 W)
Light distribution	Symmetric (Type 5)
Color	5000 K CCT
Color rendering	70 CRI
Performance	
Ingress Protection	IP68 (highest dust and water protection)
Operating temperature	-30 °C to 70 °C
Life rating	100,000 hours (L ₇₀) ¹
Dimming (optional)	1-10 VDC control on power supply
Construction	
Frame	Polycarbonate
Heat plate	Aluminum, powder coated for extreme conditions
Body color	White
Lens	Tempered glass
Mounting	
Light	4 self drilling sheet metal screws (included)
Power supply	Junction box, non-standard (sold separately)



Downlighting











5 year limited

LM-79, IES

Title 24 Compliant



UL, CE, DesignLights Consortium® (DLC), RoHS,









Ordering Information

Product	Part Number
Progressive Down Light 21	701948-5WSWT2

Power Supplies

• • • • • • • • • • • • • • • • • • • •	
Description	Part Number
Power Supply, 100 W	701950-100Y1
Power Supply, 75 W	701950-075Y1
Power Supply, Dimming ^{2, 4}	701957
·	

Dimming²

Description	Part Number
Dimming Controller	701969
Occupancy Sensor	701953

Accessories³

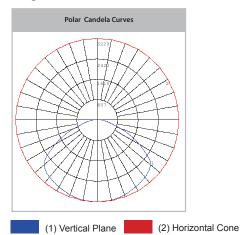
Description	Part Number
Junction Box (Custom)	701952
Shoebox Plate	401397
Blank Plate (De-lamping)	401219
Install Template⁵	401398

- Power supply not included.
 See dimming control data sheet for PDL 2.
 See Accessories Guide on page 3.
 Can be set to either 100 W or 75 W.

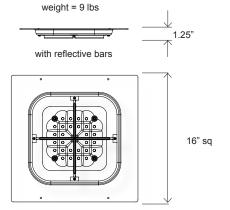
- Template is clear reusable polycarbonate. Recommended (1) per work crew to align fixture and reduce installation time.

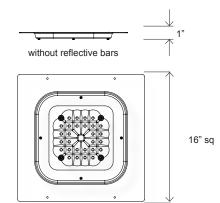
Photometrics

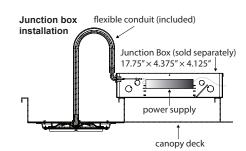
Single fixture

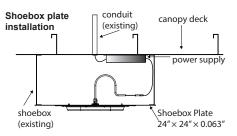


Dimensions











Accessories Guide

		New		Replacement		Retrofit	
Description	Part Number	Single Skin	Double Skin		1		
Junction Box (Custom)	701952	✓		✓	✓		
Shoebox/Cover Plate	401397				optional1	✓	✓

¹ Can be used to cover silhouette of original fixture once removed.

Vertical lamp fixture (Scottsdale)
Horizontal lamp fixture (Shoebox or 2×2
 Recessed fixture